Brenham | Washington County Economic Development

Quarterly Newsletter

Volume 5, Issue 1

Spring, 2024

The Connection Between Sales Tax and Economic Development

S ales tax revenue seems to be a bit of a mystery in our community. My goal is to provide a little history and information, and show the connection between sales tax and Economic Development.

When you shop in Brenham, you pay 8.25% in sales tax

My research shows that taxing goods started 4,000 years ago in Ancient Egypt, but really took on a new life in Rome with Julius Caesar. Although Texas had a sales tax for limited items, it wasn't until 1961 when the first broad-based tax was enacted. This general sales tax, currently at 6.25% for State revenue, became the foundation of the Texas tax system. Municipal sales tax began in 1967, and currently, the maximum local rate is 2.00%.

When you shop in Brenham, you pay 8.25% in sales tax. This is the breakdown:

<u>renham, TX</u>	
6.25%	
.50%	
1.50%	
8.25%	
	6.25% .50% 1.50%

In 1995, Brenham sales tax was 1.00%, but voters approved taking an additional .50% which is broken down as .125% to use for property tax relief and .375% to use for economic development (Type B) activity.

That .375% is managed by the Brenham Community Development Corporation (BCDC) and funds from this amount are dispersed as follows:

35% Economic Development

65% Community Recreation

Those percentages may seem low, but they translate into millions of dollars.

Sales Tax Revenue Over The Years (Charts on page 3)

City of Brenham	
2021	\$7,965,560
2022	\$9,156,877
2023	\$9,743,231
2024 Adopted Budget	\$9,727,487
Washington County	
2021	\$3,576,154
2022	\$4,324,193
	+ .,=,
2023	\$4,715,863
2023 2024 Adopted Budget	

Does sales tax revenue impact property tax revenue? YES!!

CONSOLIDATED TAX OF WASHINGTON CO P.O. BOX 2199 BRENHAM, TEXAS 77 (979)277-3740	COLLECTIONS		2023 TAX	CTIONS OF	R-COLLE				
	0.4				XX	X		Prop ID Number X0000X	
	SA	IVIF	2LI					Geographical ID \$805-005-00900	
SAMPLE RODREBOODEREDA XERINGRAUNDERENT REFERENCIEDOREEEX					If Paid in Month Tax Due October 2023 4,051.69 November 2023 4,064.26 December 2023 4,064.26 January 2024 4,069.00 February 2024 4,375.24 Harch 2024 4,457.02 April 1 2024 4,558.78				
					May 2024 June 2024	4,620			
			DETACH HERE	AND RETURN WITH P	AYMENT				
YANN WHITE				RTION FOR YOUR RE					-
NAME & ADDRESS			PERTY DESCR		and the second	PERTY GEOGR	APHICAL	OPERTY ID NUMBER	2
Owner ID: AAAAAAA	ret: 10	0.0004 2000	- stortel	village 5/0, 1	PTOCK YODOY	XXX-003-00600			
owner ID: AAAAAAA	Pet: 10	x000	000000000000000000	village 5/0, 1		000000000000000000000000000000000000000	2		-
WHEI IS: AAAAAA		2000	000000000000000000000000000000000000000		2000	000000000000000000000000000000000000000	2000	130.96	-
	CIT	XAT Y	KES RE	DUCED	BY S.	ALES 1	'AX		56
AND MARKET VALUE	CIT ROVEMENT COU	XAT Y NTY T	KES RE	DUCED	BY S.	ALES T SALES	TAX 5 TA	130.96 X 228.5	56
AND MARKET VALUE	CIT	2000 Y TAX NTY I 50	KES RE	EDUCED REDUC	BY S.	ALES 1	TAX 5 TA		56
AND MARKET VALUE	CIT ROVEMENT COU	XOOO Y TAX NTY I SO Appr	CAXES RE		BY S. ED BY	ALES I SALES	TAX S TA	x 228.5	56
TAXING ENTITY ERZNEAM ISD	CIT COU 245,9 Assesses 294,1	X000 Y TAX NTY T 50 Appx Appx CXEMPTON 100,000	CAXES RE CAXES		BY S. ED BY 294,950	ALES T SALES 294,950 TAXABLE VALUE 194,950	TAX 5 TA 8 TA 8 TA 8 100 0.769300	X 228.5	56
AND MARKET VALUE MP	CIT COU 244, 9 244, 9 294, 5 294, 5	XXXXX XXXXXXXXXXXXXXXXXXXXXXXXXXXXXXXXXXXX	CAXES RE CAXES		BY S. ED BY 294,950	ALES 1 SALES 294, 950 194, 950 294, 950 294, 950		X 228.5	56
TAXING ENTITY 50,000 TAXING ENTITY BRENEAM ISD BLINN COLLEGE WASEINGTON COUNT WASEINGTON COUNT	CIT COU 248, 9 48868866 294, 1 294, 2 294, 2	X000 XY TAX INTY T S0 Appr Appr Appr 100,000 550 0 3,000	CAXES RE CAXES		BY S. ED BY 294,950	ALES T SALES 294,950 TAXABLE VALUE 194,950 294,950 294,950 294,950	RATE PER #100 0.769300 0.301700 0.082300	X 228.5	56
AND MARKET VALUE MPF 50,000 TAXING ENTITY BRENEAM ISD BLINN COLLEGE WASEINGTON COUNT	CIT COU 244, 9 44566666 294, 1 294, 1 294, 2 294, 1 294, 1 294, 1	X000 XY TAX INTY T S0 Appr Appr Appr 100,000 550 0 3,000	CAXES RE CAXES		BY S. ED BY 294,950	ALES T SALES 294,950 TAXABLE VALUE 194,950 294,950 294,950 294,950	RATE PER 1000 0.036300 0.301700	X 228.5	56
TAXING ENTITY 50,000 TAXING ENTITY BRENEAM ISD BLINN COLLEGE WASEINGTON COUNT WASEINGTON COUNT	CIT COU 248, 9 48868866 294, 1 294, 2 294, 2	X000 XY TAX INTY T S0 Appr Appr Appr 100,000 550 0 3,000	CAXES RE CAXES		BY S. ED BY 294,950	ALES T SALES 294,950 TAXABLE VALUE 194,950 294,950 294,950 294,950	RATE PER #100 0.769300 0.301700 0.082300	X 228.5	56
TAXING ENTITY 50,000 TAXING ENTITY BRENEAM ISD BLINN COLLEGE WASEINGTON COUNT WASEINGTON COUNT	CIT COU 244, 9 45565565 294, 5 294, 5 294, 5	X000 Y TAX INTY T 50 Appr 0 0 0 0 0 0 0 0 0 0 0 0 0	CAXES RE CAXES		BY S. ED BY 294,950	ALES T SALES 294,950 TAXABLE VALUE 194,950 294,950 294,950 294,950	RATE PER #100 0.769300 0.301700 0.082300	X 228.5	56
AND MARGET VALUE MARY 50,000 TAXING ENTITY BREINEAM ISO BLINN COLLEGE WASEINGTON COUNT WASEINGTON CO FM CITY OF BRENEAM	CIT COU 244, 9 4555 TAX	X000 XY TAX INTY T 50 Appr 0 50 0 50 0 50 0 50 0 100,000 0 50 0 100,000 0 50 0 100,000 0 100,000 0 100,000 0 100,000 1	CAXES RE CAXES		BY S. ED BY 294,950	ALES T SALES 294,950 TAXABLE VALUE 194,950 294,950 294,950 294,950	CAX 5 TA 5 TA 9,769300 0,769300 0,036300 0,036300 0,036300 0,036300 0,036300 0,036300 0,036300 0,036300 0,036300 0,036300	X 228.5	56
TAXING ENTITY 50,000 TAXING ENTITY BRENEAM ISD BLINN COLLEGE WASEINGTON COUNT WASEINGTON CO FM CITY OF BRENEAM CITY TAXES REDUC COUNTY TAXES REDUC COUNTY TAXES REDUC	CIT COU 244, 9 294, 1 294, 1 2	X000 Y TAX INTY T 50 Appr 100,000 050 0 0 0 0 0 0 0 0 0 0 0 0 0	DECEMBER	DUCED REDUC	BY S. ED BY 294,950	ALES 7 SALES 294,950 74XABLE 194,950 294,950 294,950 291,950 294,950	CAX 5 TA 5 TA 9,769300 0,769300 0,036300 0,036300 0,036300 0,036300 0,036300 0,036300 0,036300 0,036300 0,036300 0,036300	X 228.5	56
AND MARKET VALUE MPF 50,000 TAXING ENTITY BRENEAM ISD BLING COLLEGE WASEINGTON COUNT WASEINGTON COUNT WASEINGTON COUNT CITY OF BRENEAM CITY TAXES REDUC COUNTY TAXES REDUC COUNTY TAXES REDUC COUNTY TAXES REDUC	CIT COU 244, 9 294, 1 294, 1 2	X000 XY TAX INTY T 50 100,000 050 050 00 050 100,000 0 0 0 0 0 0 0 0 0 0 0 0	CONCORDENCE CAXES	DUCED REDUC	BY S. ED BY 294,950 REZE YEAR nd CELINO	ALES 7 SALES 294,950 294,950 294,950 294,950 294,950 294,950 294,950 294,950 294,950	CAX S TA PATE PER #100 0.769300 0.301700 0.036300 0.301700 0.032300 0.458400 1.2024 1.2024	X 228.5	
AND MARGET VALUE MARY 50,000 TAXING ENTITY BRENEAM ISD BLINN COLLEGE WASEINGTON COUNT WASEINGTON COUNT WASEINGTON CONTY WASEINGTON COUNT CITY TAXES REDUC COUNTY TAXES REDUC	CIT COU 244, 9 294, 1 294, 1 2	X000 Y TAX INTY T 50 NOTY T 50 NOPENEER 1.499.75 104.93 872.07	DECEMBER 1.499.75 106.00 1.499.75 106.00 1.499.75 106.00 1.499.75 106.00 1.499.75 106.00 1.499.75 106.00 1.499.75 106.00 1.499.75 106.00 1.499.75 106.00 10	DUCED REDUC:	BY S. ED BY 294,950 REZE YEAR nd CELINO Total Ta Penalty If Paid is	ALES 7 SALES 294,950 294,950 294,950 294,950 294,950 294,950 294,950 294,950 294,950 294,950 294,950	CAX S TA RATE PER #100 0.769300 0.301700 0.0363300 0.301700 0.032300 0.458400	X 228.5	56
AND MARKET VALUE MPF 50,000 TAXING ENTITY BRENEAM ISD BLING COLLEGE WASHINGTON COUNT WASHINGTON CONT WASHINGTON CONT CITY TAXES REDUC COUNTY TAXES OF A SUBJECT OF COUNTY WASHINGTON COUNTY WASHINGTON COUNTY	CIT COU 244, 9 294, 1 294, 1 2	XXXXXXXXXXXXXXXXXXXXXXXXXXXXXXXXXXXXXX	DECEMBER 1,499.75 106.00 0 0 0 0 0 0 0 0 0 0 0 0	DUCED REDUC: 0 0 0 0 0 0 0 0 0 0 0 0 0	BY S. ED BY 294,950 RECEI YEAR ING CELLING Total Ta Penalty If Paid is Februar	ALES 1 SALES 294, 950 294, 950 294, 950 294, 950 294, 950 294, 950 294, 950 294, 950 294, 950 294, 950	RATE PER 1000 10	X 228.5	
AND MARGET VALUE MARY 50,000 TAXING ENTITY BRENEAM ISD BLINN COLLEGE WASEINGTON COUNT WASEINGTON COUNT WASEINGTON CONTY WASEINGTON COUNT CITY TAXES REDUC COUNTY TAXES REDUC	CIT COU 244, 9 294, 1 294, 1 2	X000 Y TAX INTY T 50 NOTY T 50 NOPENEER 1.499.75 104.93 872.07	DECEMBER 1.499.75 106.00 1.499.75 106.00 1.499.75 106.00 1.499.75 106.00 1.499.75 106.00 1.499.75 106.00 1.499.75 106.00 1.499.75 106.00 1.499.75 106.00 10	DUCED REDUC:	BY S. ED BY 294,950 REE2E YEAR nd CELINO Total Ta Fenalty If Paid is Februar March 2 April 200	ALES T SALES 294,950 294,950 294,950 294,950 294,950 294,950 294,950 294,950 294,950 294,950 294,950 294,950 294,950	CAX CAX S TA PATE PER \$100 0.769300 0.301700 0.301700 0.301700 0.036300 0.301700 0.036300 0.301700 0.1584000 0.1584000 0.1584000 0.1584000 0.1584000000000000000000000000000000000000	X 228.5	
AND MARKET VALUE MPF 50,000 TAXING ENTITY BRENEAM ISD BLING COLLEGE WASHINGTON COUNT WASHINGTON CONT WASHINGTON CONT CITY TAXES REDUC COUNTY TAXES OF A SUBJECT OF COUNTY WASHINGTON COUNTY WASHINGTON COUNTY	CIT COU 244, 9 294, 1 294, 1 2	XXXXXXXXXXXXXXXXXXXXXXXXXXXXXXXXXXXXXX	DECEMBER 1,499.75 106.00 0 0 0 0 0 0 0 0 0 0 0 0	DUCED REDUC: 0 0 0 0 0 0 0 0 0 0 0 0 0	BY S. ED BY 294,950 RECEI YEAR ING CELLING Total Ta Penalty If Paid is Februar March 2 April 200 May 200	ALES T SALES 294, 950 294, 950	RATE PER 1000 RATE PER 100 0.36300 0.36300 0.36300 0.36300 0.36300 0.36300 0.36300 0.36300 0.36300 0.36300 0.36400 0.36400 1.2024 1.2024 1.2024 1.2024 1.2024	X 228.5 Tax DUE 1, 499.75 107.07 809.86 0240.27 1, 352.05 4, 089.00 31, 2024 Tax Due 4, 375.24 4, 457.02 4, 538.78 4, 620.56	
AND MARKET VALUE MPF 50,000 TAXING ENTITY BRENEAM ISD BLING COLLEGE WASHINGTON COUNT WASHINGTON CONT WASHINGTON CONT CITY TAXES REDUC COUNTY TAXES OF A SUBJECT OF COUNTY WASHINGTON COUNTY WASHINGTON COUNTY	CIT COU 244, 9 294, 1 294, 1 2	XXXXXXXXXXXXXXXXXXXXXXXXXXXXXXXXXXXXXX	DECEMBER 1,499.75 106.00 0 0 0 0 0 0 0 0 0 0 0 0	DUCED REDUC: 0 0 0 0 0 0 0 0 0 0 0 0 0	ED BY 294,950 294,950 REEZE YEAR Ind CELLING Total Ta Total Ta Penalty If Paid is Februan March 2 April 200 May 200 June 200 Total Tax 0	ALES T SALES 294,950 294,950 294,950 294,950 294,950 294,950 294,950 294,950 294,950 294,950 294,950 294,950 294,950 294,950 294,950 294,950	CAX CAX S TA PATE PER \$100 0.769300 0.30170000000000000000000000000000000000	X 228.5 TAX DUE 1,499.75 107.07 899.86 240.27 1,352.05 4,089.00 31,2024 Tax Due 4,457.02 4,557.02 4,520.56 4,620.56 4,702.37 up to 20% hoursd on	
AND MARKET VALUE MPF 50,000 TAXING ENTITY BRENEAM ISD BLING COLLEGE WASHINGTON COUNT WASHINGTON CONT WASHINGTON CONT CITY TAXES REDUC COUNTY TAXES OF A SUBJECT OF COUNTY WASHINGTON COUNTY WASHINGTON COUNTY	CIT COU 244, 9 294, 1 294, 1 2	XXXXXXXXXXXXXXXXXXXXXXXXXXXXXXXXXXXXXX	DECEMBER 1,499.75 106.00 0 0 0 0 0 0 0 0 0 0 0 0	DUCED REDUC: 0 0 0 0 0 0 0 0 0 0 0 0 0	BY S. ED BY 294,950 REEZE YEAR Ind CELINO Total Ta Penalty If Paid is Februar March 2 April 200 May 200 June 200 Total Tav 0 April 1 or J.	ALES T SALES 294,950 294,950 294,950 294,950 294,950 294,950 294,950 294,950 294,950 294,950 294,950 294,950 294,950 294,950 294,950 294,950	CAX CAX S TA RATE PER \$100 0.769300 0.301700 0.0017000 0.001700 0.0017000000000000000000000000000000000	X 228.5 TAX DUE 1, 499.75 107.07 0 899.86 0 240.27 0 1, 352.05 4, 089.00 31, 2024 Tax Due 4, 457.02 4, 525.54 4, 457.02 4, 520.56 4, 620.56 4, 702.57 10 32% Incurred on Code Secton 13.11) or code 35cton 13.11) o	

Remember I said that the City used .125% for property tax relief? Well, in 1988, Washington County voters approved .50% sales tax for property tax relief too.

Property tax relief is REAL and you can find it on your property tax statement!

On the sample statement above, this tax-

payer saved a total of \$359.52.

The City of Brenham uses their portion of sales tax and property tax as revenue for the general fund to pay for city services. Washington County gets the majority of their revenue from property tax to fund county services, but uses the sales tax purely for property tax relief.

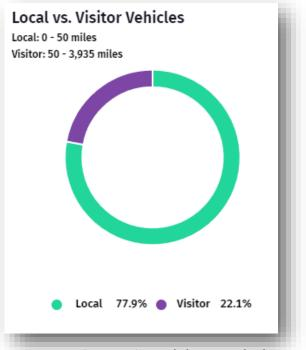
Continued from page 2

When you shop in Burton, you'll pay 8.25% in sales tax too. Their breakdown mirrors that of Brenham but the full 1.50% goes to city services.

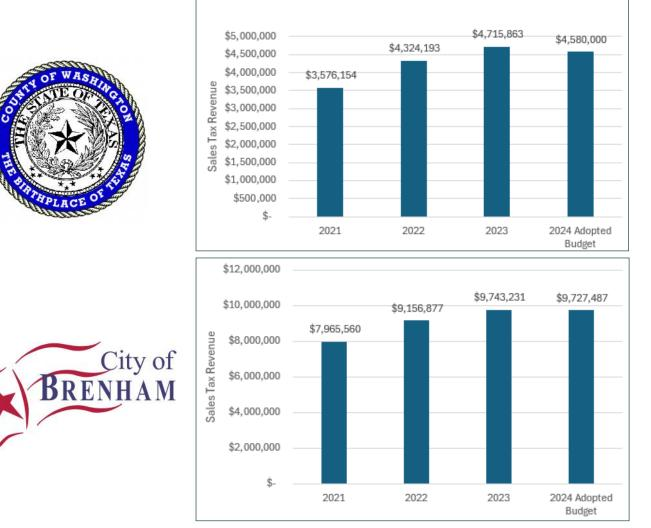
With new retail space getting filled, we expect that revenues will continue to increase.

Local Sales Tax Revenue Continues To Increase

The data we've received shows a lot of visitors coming from out of the area so they are helping to increase our sales tax revenue (see chart to the right). This is definitely something to watch! \diamond



Source: Datafy—Data from 1/1/2022 to 5/31/2023



Sales Tax Revenue

Top Industries for Sales Tax—Brenham (YTD)

Building Materials Stores (Retail)

Department Stores (Retail)





Specialty Trade Contractors (General Services)

Telecommunications Services (Professional Services)



Full-Service Restaurants (Food)

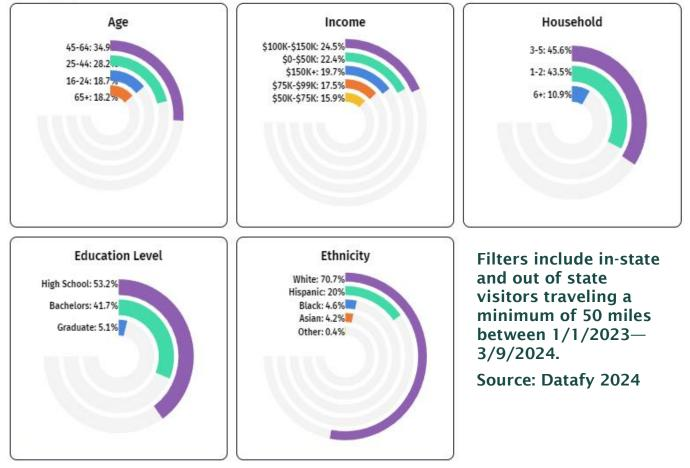
Other Non-store Retailers (Retail)





Who is visiting Brenham?

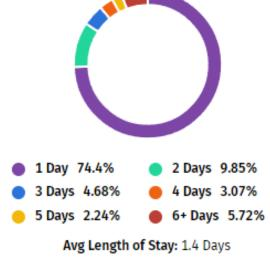
Demographics



Where are visitors to Brenham coming from and how long do they stay??



Visitor Days by Length of Stay



Data over the last 14 months. Source: Datafy 2024



ARTIFICIAL INTELLIGENCE IS HERE






FREE

LIVE Webinar - Using Al And ChatGPT In Your Business MAY 2, 2024 - 10-11 AM

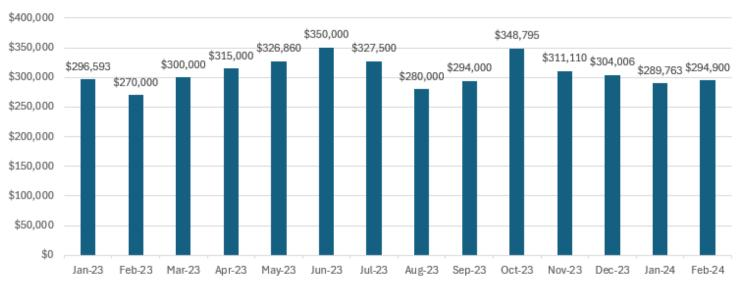
Sign-Up

https://tinyurl.com/5y972b3s or click on QR code

Wage Survey



Washington County, Tx Housing Snapshot



Median Home Price

Source: South Central Board of Realtors, Texas Realtors and Texas A&M University Texas Real Estate Research Center

Economic Development Partner



As an integral part of Washington County's thriving economy, the Chamber of Commerce is committed to fostering growth and prosperity within our community. One of the essential mechanisms for sustaining our local economy is the implementation of a sales tax. Sales tax plays a pivotal role in funding vital services and infrastructure projects that benefit all residents and businesses in our county. From maintaining roads and public transportation to supporting education and healthcare initiatives, the revenue generated from sales tax ensures that Washington County remains a vibrant and attractive place to live, work, and visit. Furthermore, a modest sales tax allows us to reduce the burden on property owners and provide a more equitable means of funding essential services. By spreading the responsibility across a broader base, we can ensure that everyone contributes their fair share towards the betterment of our community. We understand that no one enjoys paying taxes, but we firmly believe that the benefits far outweigh the costs. Together, we can continue to invest in the future of Washington County and build a prosperous environment for generations to come.

May God continue to bless you, your business, and your family,

ame Kan

Jamie Rankin President & CEO

@BrenhamWashCoEcoDev

@brenham_washco_edo



Brenham | Washington County Economic Development

FOLLOW US

Quarterly Newsletter Spring, 2024

TABLE OF CONTENTS

www.BrenhamED.com

www.WashCoTXlobs.com

The Connection Between Sales Tax and Economic Development $\dots 1/2/3$
Top Industries for Sales Tax—Brenham4
Who is Visiting Brenham (data)5
SBDC Webinar
Survey and Housing Snapshot7
Partner Update and Table of Contents